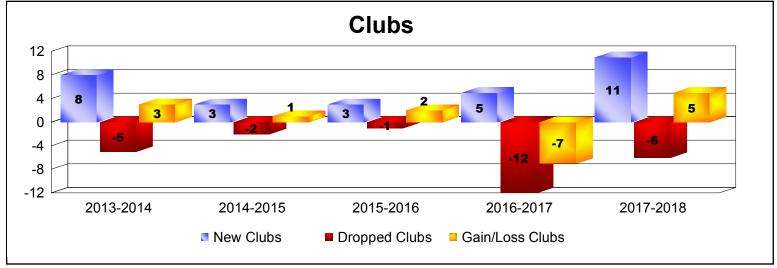
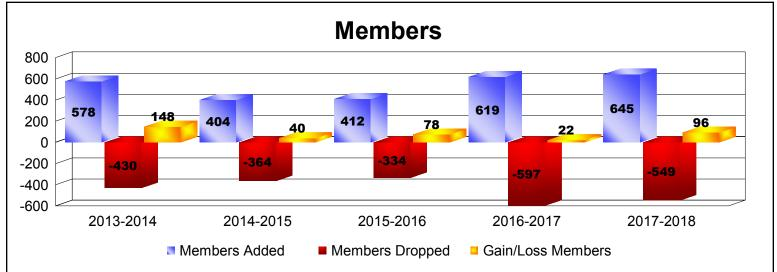
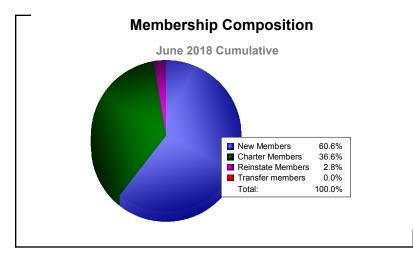
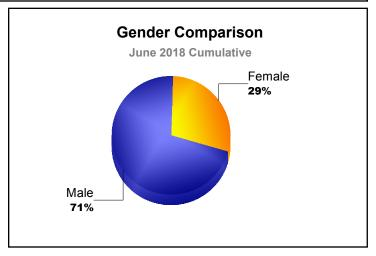
District 322 B1 As of June 2018 Cumulative

Year	New Clubs	Dropped Clubs	Gain/ Loss Clubs	New Members	Charter Members	Reinstate Members	Transfer Members	Total Member Added	Total Members Dropped	Gain/ Loss Members
2013-2014	8	-5	3	312	224	26	16	578	-430	148
2014-2015	3	-2	1	268	118	13	5	404	-364	40
2015-2016	3	-1	2	316	67	28	1	412	-334	78
2016-2017	5	-12	-7	448	142	29	0	619	-597	22
2017-2018	11	-6	5	391	236	18	0	645	-549	96
Average	6	-5	1	347	157	23	4	532	-455	77









MBR0065 Page 1 of 1 8/27/2018 9:23:23AM